

# Exchange-Traded Funds (ETFs) Monthly Insights

September 2023

September 2023

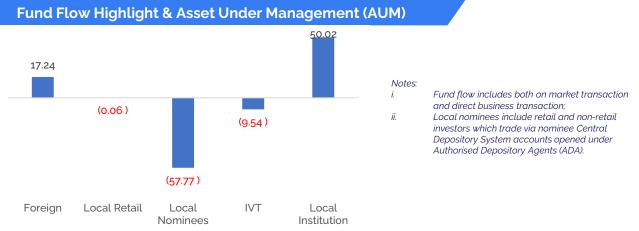
### **Trading Highlights**



- September's ETF total volume/value traded normalised to 1.41 mil units/RM3.11 mil after recording its 8-month high in August (11.46 mil units/RM15.25 mil), bringing the YTD total volume/value traded to 81.56 mil units/RM117.78 mil.
- In addition to the trading normalisation of CHINA100-MYR after reaching its high in August, the lower trading activities was also attributed to CHINAETF-MYR which saw its total volume/value traded shrink 38% MoM respectively to 157K units/RM768K from its 7-month high of 253K units/RM1.24mil in August.
- Trading activities in GOLDETF picked up despite gold prices retraced on higher US Treasury yield and strengthened USD.

### Fund Flow Highlight & Asset Under Management (AUM)

• Foreign investors net purchased ETFs for the sixth consecutive month, albeit narrowed inflow of +RM137K in September (August: +RM9.19mil).



• Combined AUM in September moderated further by 1.0% MoM to RM2.17 bil in line with lower AUM seen across all ETF segments.

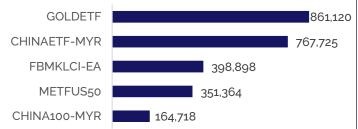


September 2023

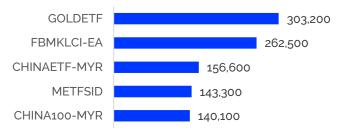


### **Top 5 Most Active ETFs**

### Top 5 Most Active ETFs by Value (RM) September 2023



### Top 5 Most Active ETFs by Volume (Units) September 2023



Traded value and volume include both market transaction and direct business transaction.

### TradePlus Shariah Gold Tracker (0828EA)

#### **Investment Objective**

The Fund seeks to provide investors with investment results that closely track the performance of Gold price by investing a minimum of 95% of the Fund's NAV in physical Gold Bars purchased from LBMA accredited refineries.

Key Information	Shariah-Compliant
Issuer	AHAM Asset Management Bhd
ETF Short Name	GOLDETF
Asset Class	Commodity
Listing Date	6 December 2017
Benchmark	LBMA Gold Price AM
Trading Currency	MYR
Fund size as at 29 September	RM51.82 million
NAV as at 29 September	2.7567
Management Fee (%)	0.30% p.a

#### Research Reports >>

### VP-DJ Shariah China A-Shares 100 ETF (0838EA)

#### **Investment Objective**

The Fund aims to provide investment results that closely correspond to the performance of the Benchmark. The Manager intends to primarily use a full replication strategy through investing in Shariah-compliant A-Shares which are included in the Benchmark.

Key Information	Shariah-Compliant
Issuer	Value Partners Asset Management Malaysia Sdn Bhd
ETF Short Name	CHINA100-MYR
Asset Class	Equity (Shariah)
Listing Date	28 July 2021
Benchmark	DJIM China A-Shares 100 Index
Trading Currency	MYR
Fund size as at 29 September	RM25.50 million
NAV as at 29 September	1.1591
Management Fee (%)	0.60% p.a

Research Reports >>

September 2023

### MyETF MSCI South East Asia (SEA) Islamic Dividend (0825EA)

### **Investment Objective**

The Fund aims to provide investment results that closely correspond to the performance of the Benchmark Index, regardless of its performance. The Fund Manager attempts to achieve an absolute value of tracking error of less than 3% between the net asset value (NAV) of the Fund and the Benchmark Index.

### TradePlus S&P New China Tracker – MYR (0829EA)

### **Investment Objective**

The Fund seeks to provide investment results that closely correspond to the performance of the benchmark. The fund is a passively managed fund. The Manager intends to primary use a full replication strategy to track the performance of the benchmark.

### FTSE Bursa Malaysia KLCI ETF (0820EA)

### **Investment Objective**

The Fund aims to achieve a price and yield performance, before fees, expenses and tax, that is generally similar to that of the Benchmark Index, balanced with the need to facilitate liquidity provision. The Manager will be indexing using complete or partial replication.



Key Information	Shariah-Compliant
lssuer	i-VCAP Management Sdn Bhd
ETF Short Name	METFSID
Asset Class	Equity (Shariah)
Listing Date	7 May 2015
Benchmark	MSCI South East Asia IMI High Dividend Yield 10/40
Trading Currency	MYR
Fund size as at 29 September	RM49.08 million
NAV as at 29 September	0.8319
Management Fee (%)	0.65% p.a

Research Reports >>

Key Information	Details
lssuer	AHAM Asset Management Bhd
ETF Short Name	CHINAETF – MYR
Asset Class	Equity
Listing Date	28 January 2019
Benchmark	S&P New China Sectors Ex A- Shares Index
Trading Currency	MYR
Fund size as at 29 September	RM 50.03 million
NAV as at 29 September	4.8263
Management Fee (%)	0.50% p.a

Research Reports >>

Key Information	Details
lssuer	AmFunds Management Bhd
ETF Short Name	FBMKLCI-EA
Asset Class	Equity
Listing Date	19 July 2007
Benchmark	FTSE Bursa Malaysia KLCI Index
Trading Currency	MYR
Fund size as at 29 September	RM5.05 million
NAV as at 29 September	1.5094
Management Fee (%)	0.50% p.a

Research Reports >>

September 2023

# MyETF Dow Jones U.S. Titans 50 (0827EA)

### **Investment Objective**

The Fund aims to closely correspond to the performance of the Benchmark Index, regardless of its performance. The Fund Manager attempts to achieve an absolute value of tracking error of less than 3% between the net asset value (NAV) of the Fund and the Benchmark Index.



Key Information	Details
Issuer	i-VCAP Management Sdn Bhd
ETF Short Name	METFUS50
Asset Class	Equity
Listing Date	28 February 2018
Benchmark	Dow Jones Islamic Market U.S. Titans 50 Index
Trading Currency	USD
Fund size as at 29 September	USD24.17 million
NAV as at 29 September	USD 2.0120
Management Fee (%)	0.40% p.a

Research Reports >>

### **ETF Monthly Insights** September 2023



Please visit these sites to find out more on:

Overview of ETF	This page contains a brief description of ETFs while the FAQ provides a more in-depth information of ETF.
ETF Report	The current and previous issues of ETF Performance Report is accessible from this page.
ETF Listing	The latest prices and returns of the ETFs listed on Bursa Malaysia is available at this page.

DISCLAIMER: This report is provided for general information purposes only. Although care has been taken to ensure the accuracy of the information within this report. Bursa Malaysia Berhad and its subsidiaries ("Bursa Malaysia Group") do not warrant or represent, expressly or impliedly as to the completeness, accuracy or currency of the information in this report. Bursa Malaysia Group does not endorse and shall not be liable for any information in this report that have been obtained via third party sources (if any).

The information contained in this report is neither an offer or solicitation to enter into any transaction nor is it a recommendation or endorsement of any product(s) mentioned in this report. The information also does not constitute legal, financial, trading or investment advice. You are advised to seek independent advice and/or consult relevant laws, regulations and rules prior to trading/investing. Bursa Malaysia Group does not accept any liability howsoever arising, including any liability arising from any trading/investment decisions made on the basis of this information.



