SUNVAY ® CONSTRUCTION



Corporate Presentation

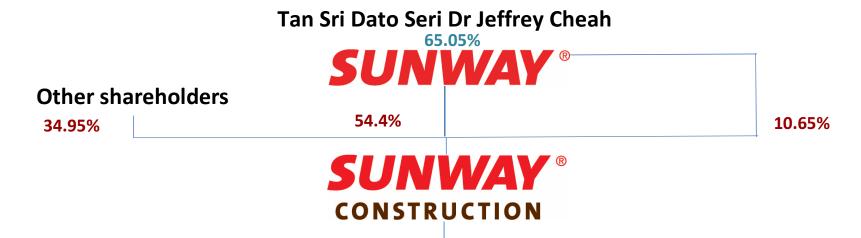
Mar 2020



CORPORATE PROFILE

- Incorporated in 1976 & commenced business in 1981
- First listing in year 1997 & delisted in year 2004
- Relisting under the construction sector of the Main Market of Bursa Malaysia on 28th July 2015
- Cumulative revenue since inception of RM27 bil
- Market capitalization: Around RM2.7bil (Mar 2020 : 3.2% Foreigner; 43.2% Non Bumi and 53.5% Bumi)
- Top external shareholders (EPF 8.5%, Amanah Saham 6.3%, Great Eastern, AIA, Kumpulan Wang Persara)





Building Construction Services

100%

Civil/Infrastructure Construction Services

100%

Foundation and Geotechnical Engineering Services

100%

Mechanical, Electrical and Plumbing Services

100%

Renewable Energy Services

100% / 60%

Manufacturing and Sale of Precast Concrete Products

100%



FULLY INTEGRATED BUSINESS MODEL

Building Construction Services



- Design and construction service provider specializing in Building Information Modeling System (BIM /VDC)
- International portfolio includes projects in Singapore, UAE and Trinidad and Tobago
- Special Purpose Building Projects include Kuala Lumpur Convention Centre, Pinewood Studio, Sunway Medical Centre, Monash University Campus M'sia; Sunway Shopping Mall; Putrajaya Govt Agency Offices; International School of Kuala Lumpur
- Civil/Infrastructure
 Construction Services



- Roads, highways, airports, bridges and rail transportation infrastructure projects over the last 30 years
- Local Projects include Ipoh Airport, SILK, Maju Expressway, SKVE, MRT, LRT and BRT
- Overseas Projects include 7 highways and bridges in India
- Manufacturing and Sale of Precast Concrete Products



- Develops, designs, manufactures and supplies precast concrete products with manufacturing plants located in Iskandar and Senai, Johor, Malaysia
- Precast concrete products manufactured, include Industrialised Building System ("IBS") components, for residential, commercial and infrastructure development projects

Mechanical, Electrical and Plumbing Services



- Main services are categorised into mechanical, electrical, plumbing and specialised engineering solutions
- Services offered to both internal and external clients as part of integrated services and on stand alone basis

Renewable Energy



- Solar : Rooftop (Sunway projects) and large scale
- Gas District Cooling System (Putrajaya)
- Biomass system (BioExcel in Johor)
- Foundation and
 Geotechnical
 Engineering Services

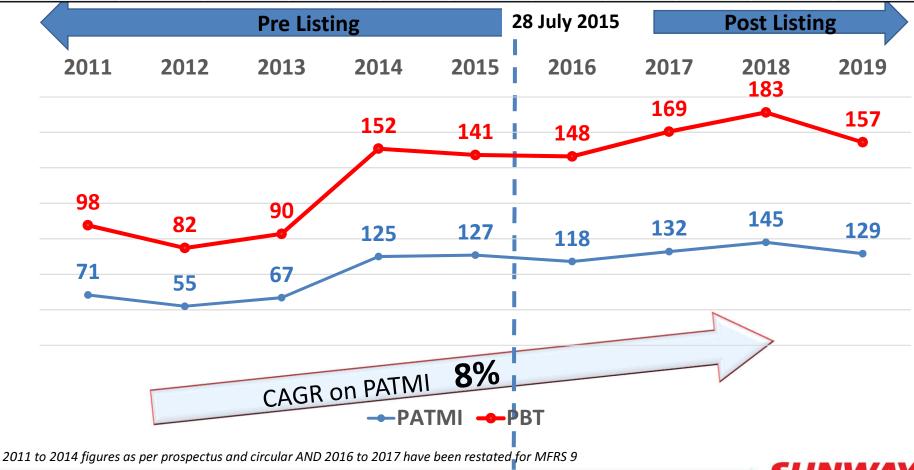


- Core services include piling solutions and earth retaining systems
- Services cover all types of buildings such as residential, commercial, institutional, purpose-built or specialty buildings, and civil/infrastructure construction projects.



PROVEN TRACK RECORD

| | IPO (28.7.15) | 29.12.17 | 30.6.18 Post GE14 | 28.9.18 | 31.12.18 | 29.3.19 | 28.6.19 | 30.9.19 | 31.12.19 | 31.3.20 |
|--------------------------|------------------|----------|----------------------|---------|----------|---------|---------|---------|----------|---------|
| Price (RM) | 1.20 | 2.51 | 1.81 | 1.82 | 1.33 | 1.91 | 2.01 | 2.05 | 1.91 | 1.51 |
| Market Capitalisation | 1.55b | >3.0 b | 2.34b | 2.35b | 1.72b | 2.47b | 2.6b | 2.7b | 2.5b | 2b |



CONSTRUCTION

STRONG FINANCIAL PERFORMANCE

| | 2013 Audited* RM mil | 2014 Audited* RM mil | 2015 Audited RM mil | 2016 Restated RM mil | 2017 Restated RM mil | 2018 Restated RM mil | 2019 Audited RM'mil | 1Q 2020 Unaudited RM'mil |
|-----------------|----------------------------|----------------------------|---------------------------|----------------------------|----------------------------|----------------------------|---------------------------|--------------------------------|
| Revenue | 1,839.6 | 1,880.7 | 1,916.9 | 1,788.8 | 2,076.3 | 2,256.8 | 1,768.7 | 365.8 |
| PBT | 89.8 | 152.3 | 140.8 | 148.0 | 168.7 | 182.7 | 157.4 | 21.2 |
| PBT % | 4.9% | 8.1% | 7.3% | 8.3% | 8.1% | 8.1% | 8.9% | 5.8% |
| PBT % - Con | 2.5% | 3.2% | 3.8% | 6.0% | 7.3% | 8.6% | 9.5% | 6.2% |
| PBT % - Precast | 21.6% | 39.1% | 30.4% | 20.3% | 19.0% | 0.8% | 1.9% | 2.1% |
| PATMI | 66.9 | 124.8 | 127.2 | 117.8 | 132.3 | 144.7 | 129.3 | 16.3 |
| ROE (%) | 11.0% | 16% | 31% | 26% | 26% | 25% | 21% | 10% |

Management's commitment is 35% of full year PATMI

Dividend for 2015 : 4 cents or > 40% of full year PATMI

Dividend for 2016: 5 cents or > 55% of full year restated PATMI

Dividend for 2017: 7 cents or > 68% of full year restated PATMI

Dividend for 2018 : 7 cents or > 62% of full year PATMI Dividend for 2019 : 7 cents or 70% of full year PATMI



SOUND BALANCE SHEET

| | 2014 Audited* RM mil | 2015 Audited RM mil | 2016 Restated RM mil | 2017 Restated RM mil | 2018 Restated RM mil | 2019 Audited RM'mil | 1Q 2020 Unaudited RM'mil |
|------------------------|----------------------------|---------------------------|----------------------------|----------------------------|----------------------------|---------------------------|--------------------------------|
| SHF | 328.3 | 451.7 | 488.5 | 544.0 | 591.7 | 625.2 | 642.3 |
| Total assets | 1,272.2 | 1,397.4 | 1,475.8 | 1,810.2 | 1,768.0 | 1,905.0 | 1,857.7 |
| Bank borrowings | 135.2 | 136.8 | 136.5 | 134.7 | 113.6 | 286.1 | 312.7 |
| In-house advance | 1.1 | 21.9 | 56.9 | 131.5 | 96.3 | 95.8 | 30.9 |
| Cash + Placement | 291.6 | 468.5 | 465.8 | 487.2 | 484.9 | 692.6 | 672.3 |
| Net Gearing Ratio** | N/A | N/A | N/A | N/A | N/A | N/A | N/A |

Note: To be read in conjunction with our Combined Audited Accounts.



^{*}As per prospectus

^{**}Net Gearing Ratio = Net debt / Shareholders' Funds

NON FINANCIAL INDICATORS

| | 2014 | 2015 | 2016 | 2017 | 2018 | 2019 |
|---------------------------------|------------|------------|------------|------------|------------|------------|
| Quality | | | | | | |
| QLASSIC-construction | 79% | 75.3% | 73.3% | 77.2% | 73.6% | 75.0% |
| CONQUAS-precast | 100% | 100% | 100% | 100% | 99.2% | N/A |
| Customer Satisfaction | 75.6% | 76.5% | 74.3% | 75.7% | 77.6% | 77.7% |
| <u>ESH</u> | | | | | | |
| Work Man-Hours | 16,376,137 | 14,676,640 | 16,918,924 | 18,790,437 | 20,242,286 | 16,611,284 |
| Fatal Accident | 2 | 2 | 2 | - | - | 1 |
| Environmental Inspection | 71% | 74.44% | 80.41% | 83.6% | 84.5% | 83.2% |
| FTSE4Good Inclusion | ✓ | ✓ | √ | ✓ | ✓ | ✓ |
| <u>Employees</u> | | | | | | |
| % Woman | 15% | 16% | 15% | 23% | 27% | 24% |
| Ratio Men: Women pay | 0.97:1 | 0.97:1 | 0.98:1 | 0.97:1 | 0.96:1 | 0.93:1 |
| Man day training/staff | 3.23 | 3.6 | 2.7 | 1.2 | 2.8 | 3.4 |
| Attrition | 17% | 14% | 13% | 13% | 13% | 14.5% |



SUSTAINABILITY

3. GOOD HEALTH AND WELL-BEING

(-W+

SDGs Targets

3.8 Achieve universal health coverage, including financial risk protection, access to quality essential health-cave services and access to safe, effective, quality and utfordable essential medicines and vaccines for all.

What We Du

Ensuring Safe Work Method Statement is prepared and safe work system is provided as per legal requirements and industry best practice. Training and Personal Protective Equipment (PPE) are provided to all employees and workers to ensure their well-being.

Circinian

11. SUSTAINABLE CITIES AND COMMUNITIES

3DGs Targets

11.2 By 2030, provide access to safe, affordable, accessible and sustainable transport systems for all, improving road safety, notably by expanding public transport, with special attention to the needs of those in vulnerable situations, women, children, persons with disabilities and older persons.

11.6 By 2030, reduce the diverse per capita environmental impact of cities, including by paying special attention to air quality and municipal and other waste management.

What We Do

Well-thought out approach with local authorities and communities by implementation of approved Traffic Management Plan is established. SunCon strictly adheres to all legal requerements with regards to public safety protection and implementation of industry's best practices.

8. DECENT WORK AND ECONOMIC GROWTH



8.2 Achieve higher levels of economic productivity through diversification, technological upgrading and innovation, including through a focus on high-value added and labour-intensive sectors.

8.3 Promote development-oriented policies that support productive activities, decent job creation, entrepreneurally, creativity and innovation, and encourage the formalisation and growth of microsmall- and medium-stood entreprises, including through access to financial services.

8.5 By 2030, achieve full and productive employment and decent work for all women and men, including for young people and persons with disabilities, and equal pay for work of equal value.

8.6 By 2020, substantially reduce the proportion of youth not in employment, education or training.

What We Do

Promoting sustainable economic growth through the engagement of local suppliers and employment opportunities for over 2,100 employees and 35 young graduates. We are committed to providing a working environment through various engagements between employees and Management such as MD Engagement Bessions and SunCon Social Club.



DO Tomos

12.2 By 2030, achieve the sustainable management and efficient use of natural resources.

AND PRODUCTION

12. RESPONSIBLE CONSUMPTION

12.4 By 2020, achieve the environmentally sound management of chemicals and all wastes throughout their life cycle, in accordance with agreed international frameworks, and significantly reduce their release to air, water and soil in order to minimize their adverse impacts on human health and the environment.

12.7 Promote public procurement practices that are sustainable, in accordance with national policies and priorities.

What We Do

The Environmental, Safety and Health committees monitor acts contributing to pollution or violation of legal requirements. Action will be taken against offenders.

Works are strictly regulated to ensure best environmental practice with potential impact or pollution mitigated effectively

0

13. CLIMATE ACTION

SDGs Targets

13.3 Improve education, awareness-raising and human and institutional capacity on climate change mitigation, adaptation, impact reduction and early warning.

What We Do

Release of emissions, biodiversity impact, waste disposal, poliution and other environmental issues resulting from site operations are measured to devise milication strategies.



16. PEACE, JUSTICE AND STRONG INSTITUTIONS

SDGs Targeto

16.5 Substantially reduce corruption and bribery in all their forms.

16.6 Develop effective, accountable and transparent institutions at all levels.

What We Do

Our "No-Gift" Policy and Anti-Bribery and Corruption Policy are established to ensure all business activities are conducted with Integrity, Humility and Excellence.

9. INDUSTRY, INNOVATION AND INFRASTRUCTURE

5DGs Targets

9.1 Develop quality, reliable, sustainable and resilient infrastructure, including regional and transborder infrastructure, to support economic development and human well-being, with a focus on affordable and equitable access for all.

9.4 By 2030, upgrade infrastructure and retrofit industries to make them sustriables, with increased resource-use efficiency and greater adoption of clean and environmentally sound technologies and industrial processes, with all countries taking action in accordance with their respective capabilities.

What We Di

SunCon adopts quality construction methodology, OLASSIC criteria and established strategies and quality control mechanism such as Sunway Quality Merit System (SQMS) and certification to Infernational Organisation for Standardisation (ISC) to ensure premium quality of development and infrastructure for its customers as well as promotes innovative approaches in our projects.



SUSTAINABILITY

OUR FOOTPRINT IN OTHER SDGS





- Contributed funds to Yayasan Anak-Anak Yafim Wardatui Jannah, Kota Damansara for the management of the home and care of the orphans
- Provision of liveable home for a family of seven in Kampung Orang Asti Gumey, Batang Kali, Selangor under the Build A Home programme. This is SunCon's 3rd consecutive year participating in

this programme which aims to contribute to the improvement of quality of life for the orang asli community

 SunConcontributed to the #sunwayforgood social inclusion programmes which aims to address the 17 UNSDGs. In 2019, #sunwayforgood's programmes reached 221,709 beneficiaries



- We have built strong collaborative partnerships with public and private universities, as well as polytechnic schools
- Created platform for 42 young graduates to enhance their employability skills
- Provide training for employees to sharpen their skills, knowledge and competency through our robust learning framework.
- Provision of study leave for employees to pursue tertiary education
- 4 employees are current pursuing Master in Sustainable Development Management offered by Sunway University under the prestigious Jeffrey Sachs Center on Sustainable Development which would benefits the organisationin its journey to be a sustainable builder



- We incorporated green energy features into our Green Building Index (GBI) projects such as installation of solar panels
- Installation of solar PV systems for buildings within Bandar Sunway



- We provided equal opportunity for men and women, in which our employees received similar pay despite being in a male-dominated industry
- Representation of women, 13% in the Board of Directors



"Due to the nature of our business, SunCon does not have much involvement in this pillar



 We incorporate the inclusion of green spaces in our design and build projects to create a green ecosystem within the development



- Our active involvement in Master Builders Association Malaysia (MBAM) demonstrated our dedication to promoting and developing the construction industry in Malaysia
- SunCon's joint venture with Pekat Solar Sdn Bhd formed a subsidiary, Surway Pekat Solar Sdn Bhd which aims to focus on renewable energy sector, especially enhancing our capabilities on solar energy



- We provided equal opportunity for all races and promoted meritocracy by embracing our Diversity and inclusion Policy
- In 2019, SunCon's ratio of men to women pay equity are 1.00: 0.93



 We participated in a Coral Reef Conservation programme in which we promoted the rehabilitation of coral reef and marine ecosystem



INVESTMENT HIGHLIGHTS

Solid Order Book of Diversified Fully Integrated Construction Projects Across the Construction Company Sub-Sector 6 3 **Proven Track Record on Highly Experienced** the Local & International **SUNWAY® Senior Management** Stage CONSTRUCTION 5 **Continuing Support from Strong Brand Heritage Sunway Group**





1

FULLY INTEGRATED COMPANY


A Turnkey Contractor with a Full Range of Integrated Services & Products











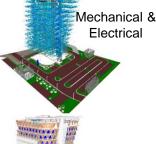


Range of Services Supported by Building Information Modelling, Large Asset Base & Best Practices

Building Information Modelling = Improved visualization for clash analysis











Large Asset Base Allows Us to Maximize Economies of Scale

28 Boring Rigs

18 Tower Cranes

3 Launching Girders

13 Crawler Cranes

17 Mobile Cranes

7 Passenger Hoist

27 Excavators

7 Skylift

47,000 M² System Formworks

Maximizing Cost Savings and Improved Operating Efficiencies = Enhanced Profitability

> Quality Control

Rationalizing Functions

Consolidating Management Functions

Maximise Economies of Scale

Well Positioned to Bid for and Undertake Large and Complex Projects Both Domestically & Internationally to Diversify Risk and Ensure Sustainable Development



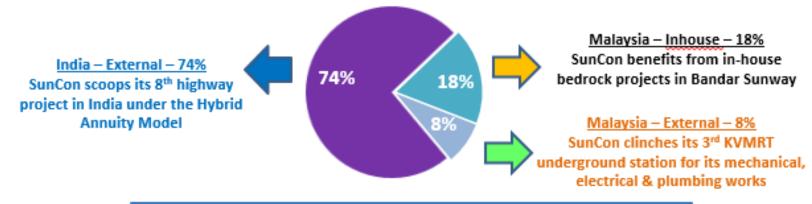
2 SOLID DIVERSIFIED ORDER BOOK

| As at Mar 2020 | Completion | Contract | O/S |
|-----------------------------------|-----------------------------|----------|-----------|
| (RM mil) | Completion | Sum | Orderbook |
| Building | | | 1,191 |
| Putrajaya Parcel F | 1Q 2019 | 1,610 | 25 |
| PPA1M Kota Bharu | 2Q 2021 | 582 | 68 |
| TNB HQ Campus (Ph 2) | 2Q 2021 | 781 | 677 |
| PLC | 2Q 2021 | 310 | 287 |
| Oxley Tower (MEP) | 2Q 2022 | 68 | 66 |
| IOI Mall (MEP) | 2Q 2021 | 68 | 67 |
| Infrastructure/Piling | | | 1,858 |
| MRT V201 + S201 | 2Q 2021 | 1,213 | 142 |
| LRT 3 : Package GS07-08 | 2Q 2021 | 2,178 | 1,622 |
| Piling works | Various | 99 | 19 |
| GS06,09 + GS10 | Various | 60 | 17 |
| Sentul West Station (MEP) | 1Q 2021 | 57 | 57 |
| India | | | 508 |
| Thorapalli Agraharam - Jittandaha | 4Q 2022 | 508 | 508 |
| Internal | | | 1,512 |
| SMC 4 | 4Q 2021 | 450 | 363 |
| Sunway Serene | 3Q 2021 | 413 | 243 |
| Velo 2 | 4Q 2021 | 352 | 286 |
| Velocity 3C4 | 2Q 2021 | 100 | 66 |
| Sunway GEOLake | 1Q 2021 | 223 | 61 |
| Carnival Mall Ext | 1Q 2021 | 286 | 215 |
| SMC Seberang Jaya | 1Q 2021 | 180 | 137 |
| Big Box Hotel | 3Q 2020 | 100 | 63 |
| Parcel CP2 (piling) | 3Q 2021 | 119 | 79 |
| Renewable Energy (Internal) | | | 4 |
| Sw Pyramid Solar | 2Q 2020 | 3 | - |
| BB Solar | 2Q 2020 | 8 | 0 |
| New Order 2020 | 2Q 2020 | 4 | 4 |
| Singapore | | | 286 |
| Precast | Various | 331 | 285 |
| New Order 2020 | Various | 1 | 1 |
| Grand Total | esent at authority from Sun | 10,102 | 5,359 |



NEW ORDER BOOK SECURED 2020

| Projects (2020 new awards) | Client | Duration | Contract Sum (RM'mil) |
|--|--------------------------------------|-----------|-----------------------|
| Thorapalli Agraharam – Jittandahalli Section of NH-844 | National Highway Authority of India | 24 months | 508 |
| Rooftop solar projects | In-house | | 4 |
| Bukit Batok Primary School | Logistic Construction Pte Ltd | | 1 |
| Secured in 1Q 2020 | | | 513 |
| Sunway International School - Bandar Sunway | Sunway Education Group Sdn Bhd | 25 months | 121 |
| Chan Sow Lin KVMRT underground station (MEP) | MMC Gamuda KVMRT (UGW) JV | 12 months | 54 |
| Secured in 2Q 2020 | | | 175 |
| TOTAL - FY2020 | | | 688 |



Target NEW order book FYE 2020 : RM2b

New order 2019: 1.8b; 2018: 1.6b, 2017: 4.0b, 2016: 2.7b, 2015: 2.6b, 2014: 0.8b, 2013: 2.9b,

2012: 1.9b

Outstanding Order book 2019: 5.2b; 2018: 5.2b, 2017: 6.6b, 2016: 4.8b, 2015: 3.8b,

2014: 3.0b, 2013: 3.2b, 2012: 4.1b

10



PROVEN TRACK RECORD

Successfully Secured & Executed Major Projects both Domestically & Internationally..





Parcel F, Putrajaya Completed: 2019 Value: RM1,610mil



Package V4
Completed: 2016
Value: RM1,172mil



Kuala Lumpur Convention Centre Completed: 2005 Value: RM549mil



Phase 1A, Rihan Heights,UAE Completed: 2010 Value: US\$510 mil



East-West Corridor Uttar Pradesh, India Completed: 2008 Value: US\$67 mil



Affairs
Completed: 2007
Value: US\$58 mil



Al-Reem Island Completed: 2009 Value: US\$362 mil



Completed: 2016 Value: SGD31mil



Completed : 2015 Value: RM569mil





STRONG BRAND HERITAGE

Proven Capabilities...



Proven Operating Success





Excellent Reputation



Heritage of Over 30 years

Leverage on the "Sunway" Brand

Which Led to an Established Multi-Award Winning Brand... 2019

- 6 March 2019: 4th Asia Sustainability Reporting Awards (ASRA) Singapore –
 Asia's Best Sustainability Report within Annual Report
- 31 July 2019: MSWG Corporate Governance Awards Overall CG & Performance (Silver / 2nd placing) and CG Disclosure (Top 15)
- 1 Aug 2019: MSOSH OSH Awards 2019 commendable safety and health record (1 Gold Class 1, 4 Gold Class 2 & 1 Silver)
- 18 Sept 2019 : The Edge Billion Ringgit award Highest ROE
- 4 Oct 2019 : MCIEAW 2019 "Contractor of the Year"
- 28 Nov 2019 : NACRA 2019 "Industry Excellence Award"
- 18 Dec 2019: 3 Gold Health, Safety & Environment (HSE) awards at Putrajaya's HSE Appreciation Lunch & Awards

2020

6 March 2020: 5th Asia Best Sustainability Reporting Awards (ASRA) Singapore

FTSE4Good Bursa Malaysia Index

Bursa Malaysia has always advocated sustainability as key to business success today. A holistic approach to business management, incorporating economic, environmental, social and governance considerations alongside financial ones, will serve as a sound business model that supports business

Asia's Best Sustainability Report within Annual Report - "Bronze"



SG50 Prestige Enterprise Award 2015 / 2016



Singapore Successful Brand 2015



MCIEA Builder of The Year Award 2018, 2013, 2005 & 2003



MCIEA International Achievement Award 2012



Industry Excellence
Awards 2014 – Export
Excellence Award



MCIEA Project Award: Building-Major Scale – KL Convention Centre



CONTINUOUS SUPPORT INTERNALLY

Sunway Group Strategic Relationship

SUNWAY®



Major property developer in Malaysia. Revenue =2019 : 0.6b (2018 : 0.6b 2017:0.9b, 2016:RM1.2b) from its property development divisions



Total gross development value of remaining landbank (3,362 acres) Johor 50%, Klang Valley 28%, Penang 6%, Singapore 12%, Others 4% – **RM59 bil (15 years)**



2020 Launch Target: RM3.5b (2109: 1.2b, 2018: 2.1b,

2017: 1.1b, 2016: 0.65b, 2015: 1.4 bil)

Sales target 2020: RM2.0b (2019: 1.55b; 2018: 1.7b; :

RM2017: 1.2b; 2016: 1.2b, 2015: 1.2b)



At least 51% stake in Suncon Group post IPO

CONSTRUCTION

Bed rock orders even during a decline in the construction sector Competitive advantage in property development – design optimization, assurance on quality & timeliness

Portfolio of diversified services across the construction sub-sector

Our Key Developments with Sunway Group

Sunway Pyramid



Sunway Carnival Mall



Sunway Medical Centre



Sunway Lagoon



Sunway Geo Suites



Sunway Serene, Kelana Jaya

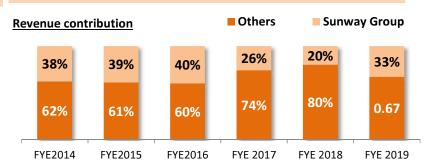


Sunway Velocity Hospital



Emerald Residence

Sunway Group's Continued Support



V

2019 : Internal new job order win = 13% [2018 : 77%)

 \checkmark

2017/8 : reduced reliance on in-house jobs

Symbiotic Relationship with Sunway Group Provides Stability During Periods of Downturn



HIGHLY EXPERIENCED MANAGEMENT TEAM

Chung Soo Kiong



Designation :Group Managing Director

Years in : >20 years Suncon Group

Construction : Over 20 years

Industry Experience

Liew Kok Wing



Designation :Managing Director

Years in : > 20 years Suncon Group

Construction : Over 20 years Industry Experience

Ng Bee Lien



Designation :Chief Financial Officer

Years in : 15 years Suncon Group

Construction : 20 years

Industry Experience

Evan Cheah



Designation :Non-Independent Non-Executive

Director

Years in : 20 years Suncon Group

Construction : Over 15 years

Industry Experience

Yip Lai Hun



Designation :Director

Supply Chain & Contracts Mgmt

Years in : > 25 years Suncon Group

Construction : 27 years

Industry Experience

Thomas Samuel



Designation: Director

Piling Division

Years in : Since 2015

Suncon Group

Construction: Over 33 years

Industry Experience

Richard Wong



Designation :Director Building Division

Years in : 20 years Suncon Group

Construction : Over 28 years

Industry Experience

Kwong Tzyy En



Designation :Director

Precast Division

Years in : 20 years Suncon Group

Construction : Over 20 years

Industry Experience

Eric Tan Chee Hin



Designation :Director MEP Division

Years in Suncon: 20 years

Construction Industry

on : Over 19 years

Experience

Extensive Industry Expertise and Strong Execution Capability with an Average of Over 23 Years of Experience in the Construction Industry



KEY TAKEAWAYS

Fully integrated Construction Company

- Integrated business model providing end-to-end design and construction solutions
- VDC enabled
- Well supported by investment in capex and assets previously

Solid Order Book

- Strong order book & tender book with diversified construction capabilities across various sub segments of the construction sector
- Proven Track Record in the Local & International Stage
- History of repeat order from reputable clients with high credit worthiness

Positioned for Growth

- The largest pure play listed construction company in Malaysia
- Top 3 construction group by turnover and profit
- Overseas venture to India
- FY2020: Revival of government pump priming projects such as the ECRL, HSR and MRT3
- Construction sector growth in 1Q2020: -7.9% 2019: 0.1% 2018 : 4.2%; 2017 : 6.7%; 2016 : 7.4%; 2015 : 8.2%
- Singapore Precast: Construction on ICPH plant is on-going

Continuing Support from Sunway Group

- At least 51% stake in Suncon Group post IPO
- Bed rock orders even during a decline in the construction sector (past years 40% revenue)
- Treasury support from Sunway Bhd

Financial

- High Return on Equity (> 20%)
- Sound balance sheet with net cash position
- 35% dividend policy (2015 : > 40%, 2016 : > 50%, 2017 : > 60%, 2018 : > 60%, 2019 : 70%)



BUILDING – KLANG VALLEY

Job Scope: 1 storey semi basement car park, 4 storey institutional building, 2 guard house, 1 surau and other including associated works and upgrading of ancillary buildings

This building is designed with a target of Platinum rating for both GBI and LEED. The Campus is designed to encourage social collaboration and enhance future learning experiences through innovative learning spaces in support of PETRONAS work culture. The form of the campus is the curved central pedestrian spine that becomes a main Infrastructure focus and links all building components, where classes and accommodation blocks are interconnected closely to create space cohesion and spaces that are physically connected via crossing pedestrian bridge, adjoining classroom, guestroom and public spaces, to allow seamless visual interaction and connectedness to all these spaces. The building measures 470 meters long and by 36 meter depth including the central spine with a total built up area of 42,074.82 sq. m (452,725 sq. feet) including the sub-basement car park.



Contract Sum : RM310 mil


Client : Petronas

Completion : 1Q2021



BUILDING – KLANG VALLEY

| Building | No of Storey |
|--|-----------------|
| Block A – Office | 19 |
| Block B - Office | 12 |
| Block C - Office | 9 |
| Block D- Office | 7 |
| Basement 2 | 1 |
| Basement 1 | 1 |
| LG | 1 |
| 5 - Convention Centre | 3 |
| 6 - Interactive Centre For Electricity | 2 |
| 7 - Pelitawanis | 4 |
| 8 - Child Care | 3 |





Contract Sum : RM781.3 mil (13.6 acres)

Client : Tenaga Nasional Berhad

Completion Year : 1Q2021 (Mar 2019) + 26 months



BUILDING – KLANG VALLEY

| BLOCK | DEPARTMENT |
|-------|-------------------------------------|
| F3 | Jabatan Audit Negara |
| F1 | Suruhanjaya Perkhidmatan Awam |
| F2 | Jabatan Audit Negara |
| F5 | Jabatan Perancangan Bandar dan Desa |
| F6 | Bahagian Pengurusan Hartanah |
| F7 | Jabatan Kerja Raya |
| F11 | Jabatan Perangkaan |
| F8 | Shared Facilities Block |
| | Unit Kerjasama Awam Swasta |
| F9 | Suruhanjaya Perkhidmatan Pelajaran |
| | Unit Kawal Selia Felda |
| | Biro Pengaduan Awam |
| F10 | Biro Tatanegara |
| 110 | Jabatan Landskap Negara |
| | Jabatan Perangkaan |





Contract Sum : RM1.6 bil

(34 acres, GFA = 445,170 sqm)

Client : Putrajaya Bina Sdn Bhd

Completion Year : 1Q2019



BUILDING - SOUTHERN REGION











BUILDING – NORTHERN REGION



SUNWAY CARNIVAL MALL EXTENSION

Gross floor area to 1.45 million sq ft from the current 780,000 sq ft

Net lettable area (NLA) from around 500,000 sq ft to 830,000 sq ft.

Opening Mid 2021

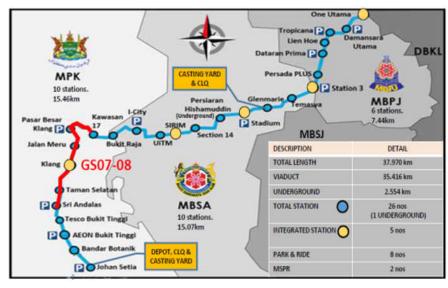
SUNWAY MEDICAL, SEBERANG JAYA

180-bed hospital with a sixbed intensive care unit

Opening Mid 2021




CIVIL / INFRASTRUCTURE





Job Scope:

- 9.2km of viaduct works
- 6 stations works
- 1 bridge over Klang River (Design & Build)
- 2 Park & Ride at Pasar Besar Klang and Sri Andalas
- 1 Centralised Labour Quarter at Johan Setia





CIVIL / INFRASTRUCTURE

MRT V201 (SUNGAI BULOH TO PERSIARAN DAGANG)

Duration: 60 months (completion May 2021) **Job Scope**: Construction and Completion of Viaduct
Guideway from Sungai Buloh to Persiaran Dagang and
Advance Work Construction of Viaduct Guideway
between Kampung Muhibbah to Serdang Raya. Works
involves **3 nos** station, **142 nos** piers, **180 km** telco fibre
optic relocation, **21.5 km** underground HT cables
relocation, **5.4 km** water pipe relocation and **701 nos**bored piles









CIVIL / INFRASTRUCTURE

INDIA HAM RM 508 million project

Four laning of Thorapalli Agraharam – Jittandahalli Section of NH-844 from Km 25.000 to Km 63.500 (existing chainage) corresponding to Km 23.350 to Km 60.100 (Design Chainage) under Bharatmala Pariyojana Phase-I (National Corridor) on Hybrid Annuity Mode in the State of Tamil Nadu

Contract Sum: 864.51 crores construction cost + 7.08 crores maintenance contract per annum

Length of highway: 36.75km

Construction Duration: 24 months Maintenance Duration: 15 years

Project Owner: National Highway Authority of India ("NHAI")

Payment terms: 40% during construction duration and 60% in fixed annuity during 15 year concession /maintenance period

Price escalation: Included

Traffic Risk: No. This is a fixed annuity payment project

Interest on deferred payment: paid by NHAI at RBI ("Reserve Bank of India") + 3%

SPV: Sunway-RNSIL TJ Highway Pte Ltd (This is a 60% subsidiary with 40% owned by our local India Consortium partner)

Details of our 40% Consortium partner: Website: https://www.rnsil.com/index.php

RNS Infrastructure Pte Ltd ("RNS") was our joint venture partner for our first 2 projects in India way back in 2001. RNS provides wide range of infrastructure construction services, such s construction of dams, highways, bridges, tunnels, power houses and residential buildings. Apart from construction, RNS Group has exposure in education (nursing college, polytechnic and institute of technology), hotels, power plant and wind farms, manufacture of vitrified tiles and ceramic tiles, as well as dealership and showroom for Maruti cars.



GEOTECHNICAL












MECHANICAL, ELECTRICAL AND PLUMBING









RENEWABLE ENERGY








PRECAST CONCRETE PRODUCTS



















PRECAST CONCRETE PRODUCTS

| Plant | Area (sq. ft.) | Max Annual Capacity (m³) | Utilisation rate 2020 (%) | Utilisation rate 2019 (%) | Utilisation rate 2018 (%) | No. of lines |
|---|---|--------------------------------|---------------------------|---------------------------|---------------------------|---------------------|
| Senai Plant (own) | Built up area : 262,231 Land area : 475,409 | 75,000 | 36% | 34% | 58% | 6+3 (half) lines |
| Iskandar Plant (rented) 5 years Pioneer Status | Land area : 9 hectares | 81,600 | 37% | 56% | 39% | 9 lines |

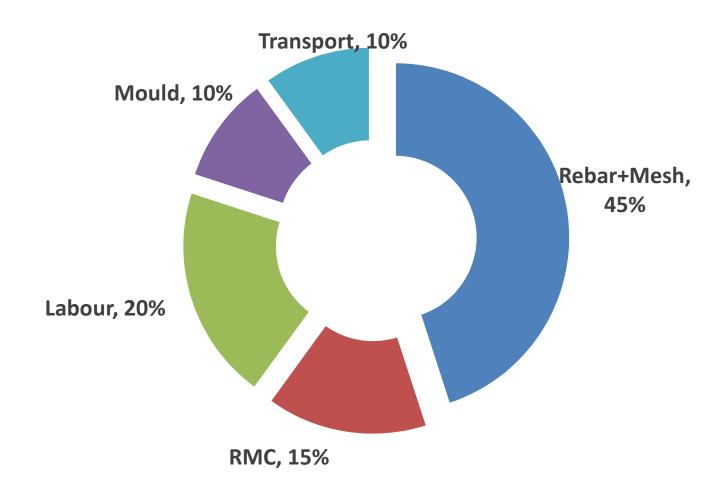
HDB BTO Launch → 2020(F) = 16,000 to 17,000 nos (2019 : 14,591; 2018 : 15,811 2017 : 17,593; 2016 17,891; 2015 : 15,100 ; 2014 : 22,455)

Capacity building → ICPH (Integrated Construction Precast Hub) in Pulau Punggol Barat costing SGD80m during the 3 years construction period for a 30 years lease for a fully automated robotic precast plant (Tender won on 27 July 2018 & tentative opening of plant : 1Q 2022)



PRECAST CONCRETE PRODUCTS

Cost component of Precast





PRECAST - OPPORTUNITIES IN SINGAPORE

SINGAPORE: By 2019, 35 per cent of newly launched housing board projects will be built using a method in which 3D modular units are manufactured and finished in factories, announced the Housing and Developing Board (HDB) in a news release on Wednesday (Sep 6).

The method, known as Prefabricated Prefinished Volumetric Construction (PPVC), is being piloted in Valley Spring @ Yishun. Construction for the 824 Build-to-Order (BTO) units began in March, and HDB said such technology will improve productivity and ensure greater quality control.

"Volumetric construction in a factory environment offers more uniform and better quality workmanship. The incidence of wet construction joints is also reduced, thereby improving the water tightness of wet areas," said HDB.

It added that with the finishes done in factories, there will be less noise and dust at the construction site. Fewer workers are also required on-site.

Apart from the PPVC method, HDB also announced that by 2019, all BTO flats will be fitted with bathroom units that are pre-assembled off-site, with finishes like copper piping, partial tiling, window frames and a waterproofing system.

The PPVC method will be 8 per cent costlier than conventional building methods, where workers hoist raw materials onto elevated blocks being built.

"These costs are expected to come down as the technology matures and the industry capacities and capabilities build up over time.

"The use of pre-fabricated bathroom units and PPVC methods will also translate to savings in terms of manpower," said the HDB.



LIFTING CRANE

TRAILER DELIVERY



PRECAST - OPPORTUNITIES IN SINGAPORE

THE BUSINESS TIMES

ID 1950 359 34 2007 - \$35 PH

REAL ESTATE



Prefabricated bathrooms, units for all Singapore new flats by 2019





THE Housing Development Board (HDB) says it will improve construction productivity through a greater use of prefabricated units that are assembled off-site but that can be installed on-site.

This would drive HDB's construction productivity on a larger scale, setting it on track to achieve a productivity improvement of 25 per cent by 2020, compared with 2010.

One of the initiatives is to expand the use of prefabricated bathroom units (PBU).

The HDB on Wednesday said that it would implement PBUs in 60 per cent of the flats launched in 2017, before extending this to all projects launched by 2019.

HDB construction productivity to improve 25 per cent by 2020

HDB to use prefabricated building methods in 35% of all its projects by

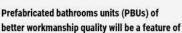


@ Sep 07, 2017 06:00 am









all newly launched Housing Board flats by

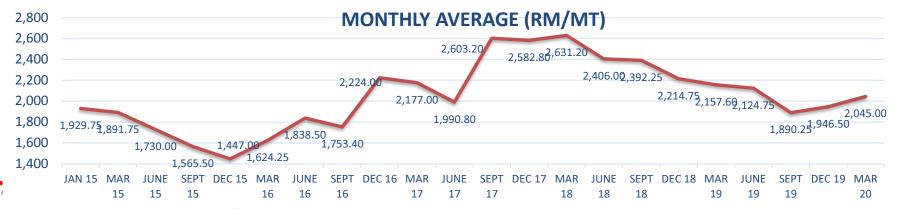
The Prefabricated Prefinished Volumetric Construction (PPVC) method - which involves constructing and assembling 3D modular units with finishes in a factory before it is transported to a construction site for installation - will also be used in 35 per cent of all HDB projects by





POTENTIAL KEY RISKS

| Potential Risk | Potential Impact | Controls to Mitigate Risk |
|---|--|--|
| Fluctuation of material price – steel rebar -Bulk Cement | Steel bar price Dec 2017: RM 2,583/mt Dec 2018: RM2,214.75 Dec 2019: RM1,946.50 Mar 2020: RM2,045 Bulk cement price Dec 2017: RM209/mt Dec 2018: RM206 Dec 2019: RM222 Mar 2020: RM239 | Bulk locked-in steel rebar in advanced at lower prices or when price is favorable. Forward-looking steel rebar requirement (approximately 6 months in advanced). Managed to lock in at old price for most existing projects till completion. |
| Foreign workers levy | RM 1,850p.a. for 800 direct workers. Cost impact: RM1.5mil | Manage foreign workers efficiently as the cost on existing direct workers (600pax) are fixed. Levy cost will be factored in in new tender. |
| Foreign currency fluctuation | Importation of special lightings, furnishing & façade components | FOREX hedging in advance once design and bill of quantity is confirmed. FOREX rates are fixed upfront at the contractual level. |



THANK YOU

Delivering Excellence, Embracing Sustainability



Building Construction Services • Infrastructure Services • Mechanical, Electrical & Plumbing Services Geotechnical Engineering Services • Precast Concrete Products • Building Information Modeling

Renewable Energy Services

