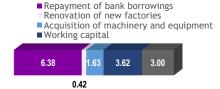


FLEXIDYNAMIC HOLDINGS BERHAD (0231)

ACE MARKET | 30 MARCH 2021 | INDUSTRIAL PRODUCTS & SERVICES

IPO STATISTICS

IPO Price (RM)	0.20	
Fund Raised (RM million)	15.05 from new issue	
Enlarged issued share capital upon listing (million)	283.89	
IPO Market Capitalisation (RM million)	56.78	
Price Earnings Ratio	12.35x	



BUSINESS OVERVIEW

Flexidynamic Holdings Berhad is principally involved in the design, engineering, installation and commissioning of glove chlorination systems, as well as the design and installation of storage tanks and process tanks for the glove manufacturing industry

Products & Services

- Design, engineering, installation, and commissioning of glove chlorination systems
- Repair, refurbishment, and maintenance of glove chlorination systems
- Trading of replacement parts for glove chlorination systems
- Design and installation of storage tanks and process tanks
- Other products and services including FRP lining services and scrubber systems

Markets

- Malaysia
- Vietnam
- Thailand

R&D Achievement

- 1. Hartalega Group (RM20.39 mil or 40.91%)
- 2. Ever Global (Vietnam) Enterprise Corp (RM10.18 mil or 20.43%)
- 3. Sri Trang Group (RM5.29 mil or 10.55%)
- 4. Kossan Group (RM4.68 mil or 9.39%) 5. Riverstone Group (RM2.73 mil or 5.47%)

2015 - Developed a new impeller and housing design for FRP centrifugal fans with estimated energy savings of 21.50% to 53.70% in

2016 - Designed with optimal shapes and profiles to optimise the flow of glove formers through the dipping tanks (i.e. process tanks) and to reduce turbulence

2018 - Developed a cheaper alternative to epoxy coated /stainless steel storage tanks which are primarily used for the storage of latex

2020 - Developed a new control system to automate the mixing of chemicals for glove manufacturing processes

2020 - An advanced version of Dipping Tank v1. Redesign of dipping tanks with optimal shapes and profiles to further optimise the flow of glove formers through the tanks.

GROWTH STRATEGIES AND FUTURE PLANS

Enhance in-house manufacturing capabilities - i) Acquisition of 2 new factories; ii) Acquisition of new machinery and equipment

29%

28%

Profit and Margin

Peer Analysis

28.00%

Continue to expand customer base within glove manufacturing and glove-related industries

24.81%

Indonesia

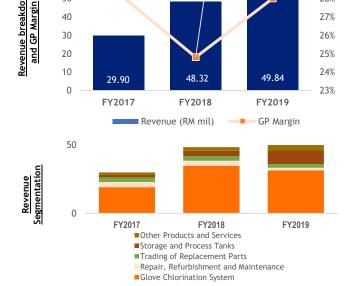
Sri Lanka

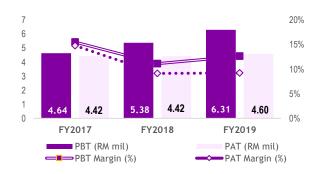
FINANCIAL PERFORMANCE & PEER ANALYSIS

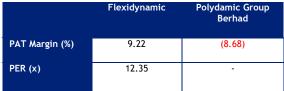
28.28%

60

50







^{*} PAT margin based on prospectus. Trailing 12 month PER data from Bloomberg at time of research except for Flexidynamic at IPO price

PROMOTERS & SUBSTANTIAL SHAREHOLDERS

Promoter/ Substantial	Designation	Shareholdin	Shareholding after IPO	
Shareholder		Direct	Indirect	
Tan Kong Leong	Promoter & substantial shareholder. Managing Director.	41.53%	2.21%	
Liew Heng Wei	Promoter & substantial shareholder. Executive Director	18.74%	-	
Phitchaya Arsangku	Promoter & substantial shareholder. Director for Flexidynamic Thailand	2.21%	41.53%	
Lion Suk Chin	Substantial shareholder. Executive Director	-	18.74%	

DISCLAIMER: This report is provided for general information purposes only. Although care has been taken to ensure the accuracy of the information within this report, Bursa Malaysia Berhad and its subsidiaries ("Bursa Malaysia Group") do not warrant or represent, expressly or impliedly as to the completeness, accuracy or currency of the information in this report. Bursa Malaysia Group does not endorse and shall not be liable for any information in this report that have been obtained via third party sources (if any).

The information contained in this report is neither an offer or solicitation to enter into any transaction nor is it a recommendation or endorsement of any product(s) mentioned in this report. The information also does not constitute legal, financial, trading or investment advice. You are advised to seek independent advice and/or consult relevant laws, regulations and rules prior to trading/investing. Bursa Malaysia Group does not accept any liability howsoever arising, including any liability arising from any trading/investment decisions made on the basis of this information.

This report or any part of this report shall not be used or reproduced in any form without Bursa Malaysia Berhad's prior written permission.