

GE-SHEN CORPORATION BERHAD

Corporate Profile & Q4FYE2021 Results 28 February 2022

"Globally recognized engineering & manufacturing solutions provider"

IMECON in collaboration with





Table Of Contents

	Page
1 Company Overview	4
2 Business Overview	9
4 Financial Overview	15
5 Key Investment Highlights	23
6 Moving Forward	25
7 Stock Information	27



DISCLAIMER

Information contained in our presentation is intended solely for your personal reference and is strictly confidential. It is not intended to form the basis of any investment decision or any decision to purchase any securities or any decision to participate in the process. It does not constitute an offer or an invitation or solicitation for or advice of an offer; to subscribe or to purchase any securities.

Such information is subject to change from time to time without notice and it may not contain all material information concerning Ge-Shen Corporation Berhad.

Neither we, our employees, our advisors nor our agents make any representation or warranty, express or implied regarding the information, and assumes no responsibility for the accuracy or completeness of, or any other oral or written information made available to any interested recipient or its advisors anytime during this process. Liability, if any, is accordingly expressly disclaimed even if any loss or damage is caused by any act, errors or omission on the part of the aforesaid, whether negligent or otherwise.

In addition, the information contains forward-looking statements that reflect the Group's current views with respect to future events and financial performances. These views are based on current assumptions which are subject to various risks and may change over time. No assurance can be given that future events will occur, that such forward-looking statements will be achieved, or that the Group's assumptions are correct. Actual results may differ materially from those disclosed.

Accordingly, interested parties are advised to carry out their own due diligence, investigations, analysis of any information contained or referred to herein or made available at any stage in this process.

That the information contained in our presentation is true and accurate in all material respects and is not misleading as at the date hereof, that the opinions and the intentions of the Group expressed herein are honestly held, and that there are no other facts the omission of which would make this Presentation as a whole or any information herein or expression of any such opinions or intentions misleading.

COMPANY OVERVIEW



COMPANY OVERVIEW

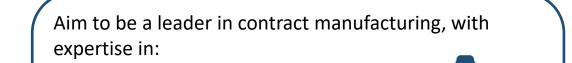
Company Snapshot

Listed since 2004 on the Main Market of Bursa Malaysia Securities Berhad (GSCB:MK; 7197) Specializes in design, development and technology-driven manufacturing, operating out of the South-East Asian region Headquartered in Kuala Lumpur, Malaysia with a combined workforce of over 1,500 staff across:

- 4 factories located in Malaysia and Vietnam; and
- 1 global sales office located in Singapore

Manufactured products are used in various business sectors, including:

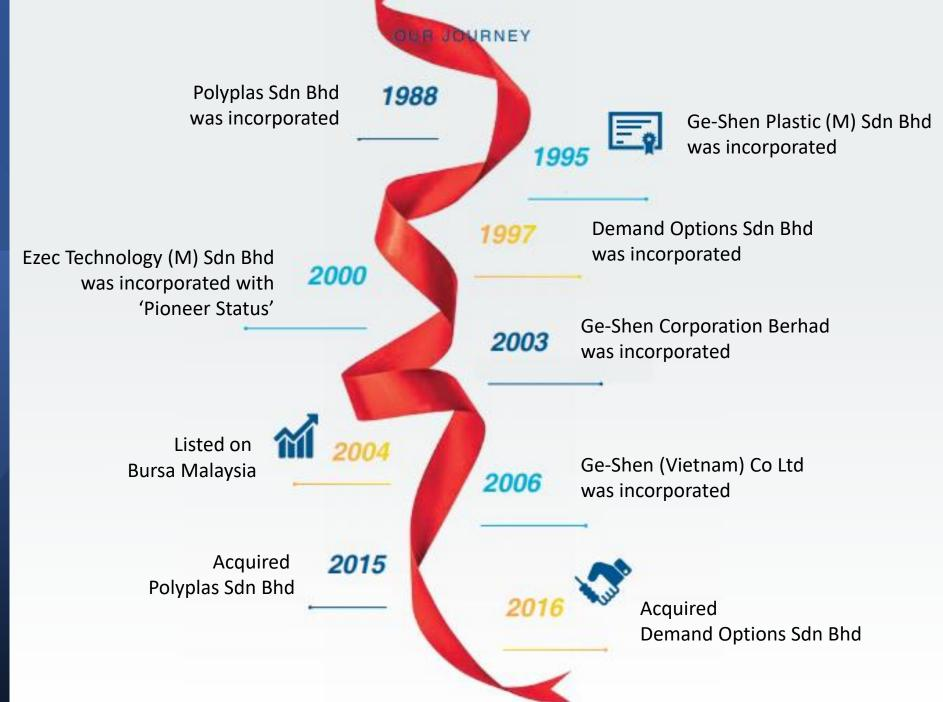
- medical & life-sciences;
- industrial applications (e.g. semiconductor testing equipment);
- consumer electronics (e.g. home audio, office automation); and
- home & lifestyle products.



- innovative mould design;
- metal stamping and fabrication;
- injection moulding;
- spray painting;
- surface finishing; and
- box build, packing and assembly for our customers.



KEY MILESTONES



CORPORATE STRUCTURE

GE-SHEN CORPORATION BERHAD 100% 100% 70% Polyplas Sdn. Bhd. Ezec Technology (M) **Demand Options** Sdn. Bhd. (2000) Sdn. Bhd. (1997) (1988)Penang Johor Johor (Dormant) 100% 100% Ge-Shen Plastic (M) Ge-Shen (Vietnam) Sdn. Bhd. (1995) Co. Ltd. (2006) Johor Hanoi 100% DOSB Technology Pte. Ltd. (2004) Singapore

BOARD OF DIRECTORS



CHEW HOY PING (Independent Non-Executive Chairman)



CHAN CHOONG KONG (Managing Director)



LOUIS LAU PUONG KIET (Executive Director)



SURESH A/L THIRUGNANAM (Independent Non-Executive Director)



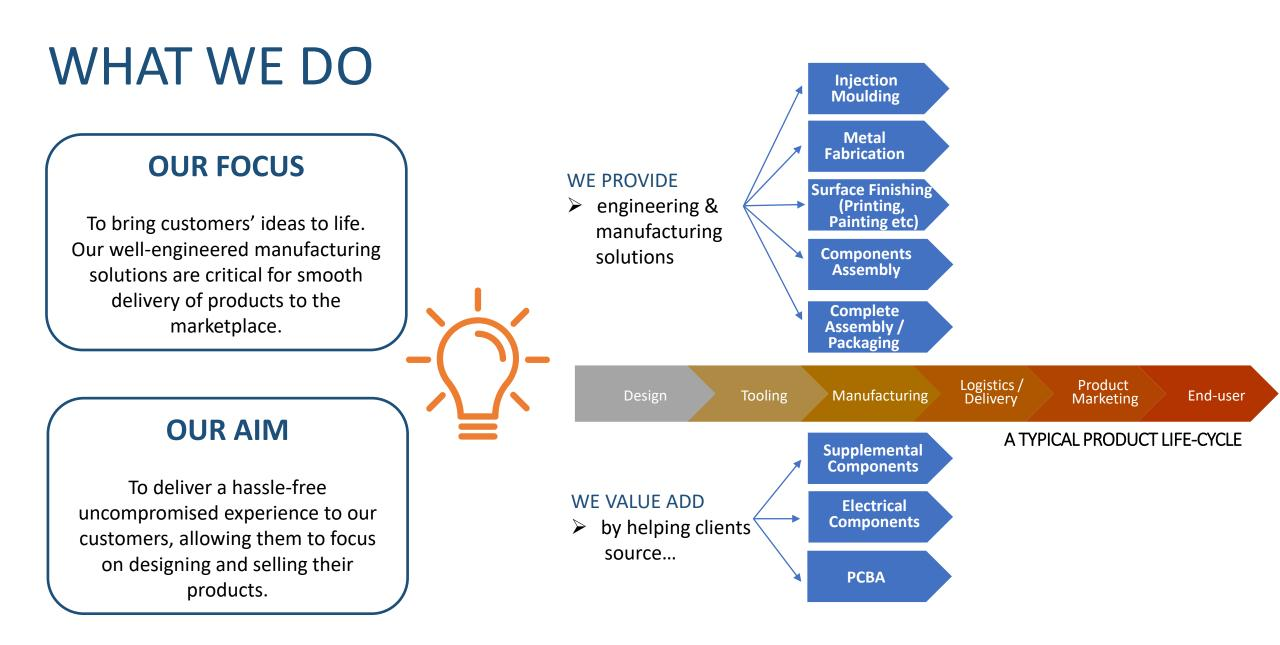
TEE BOON HIN (Independent Non-Executive Director)

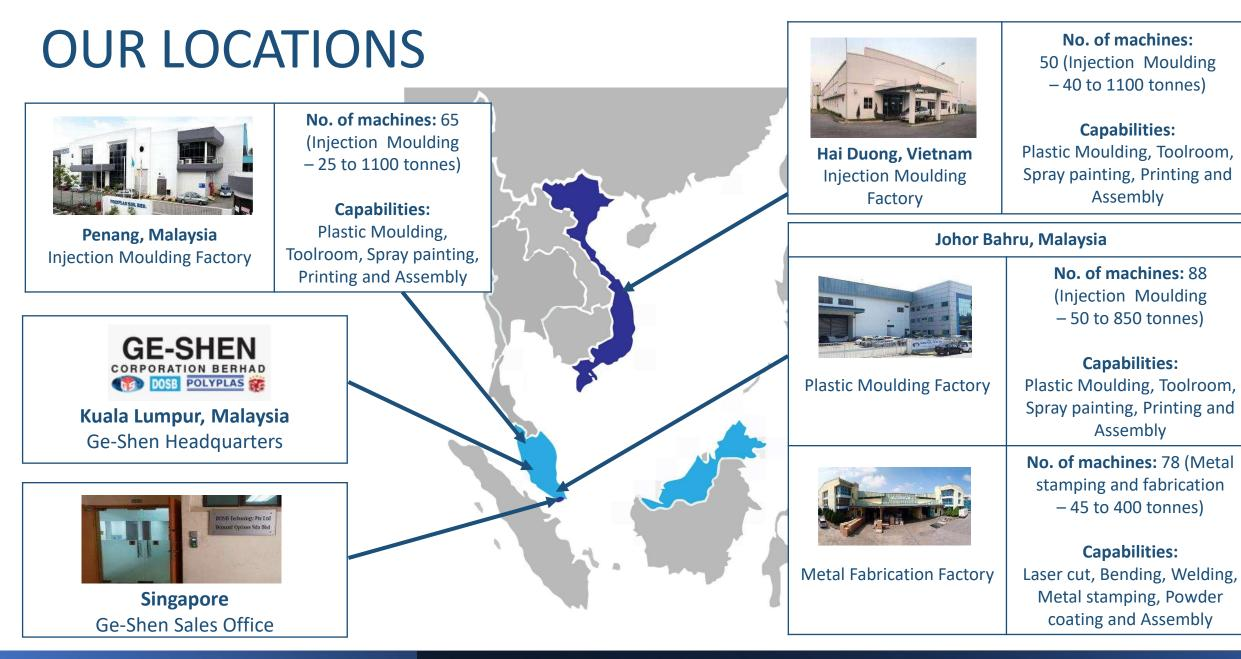


NOOR AIEDA BINTI AHMAD (Independent Non-Executive Director)

BUSINESS OVERVIEW

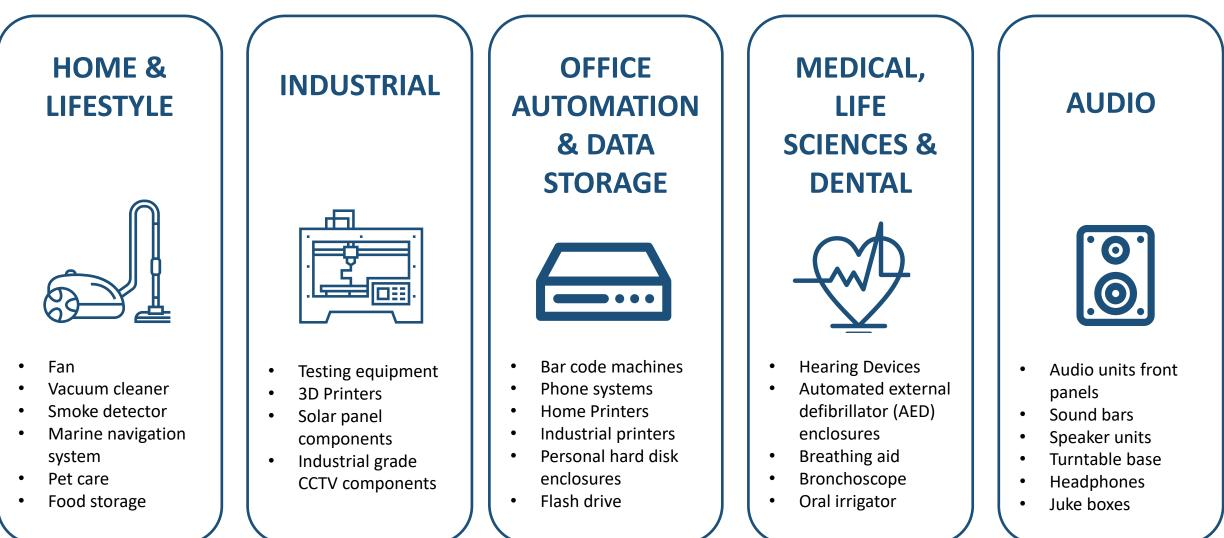




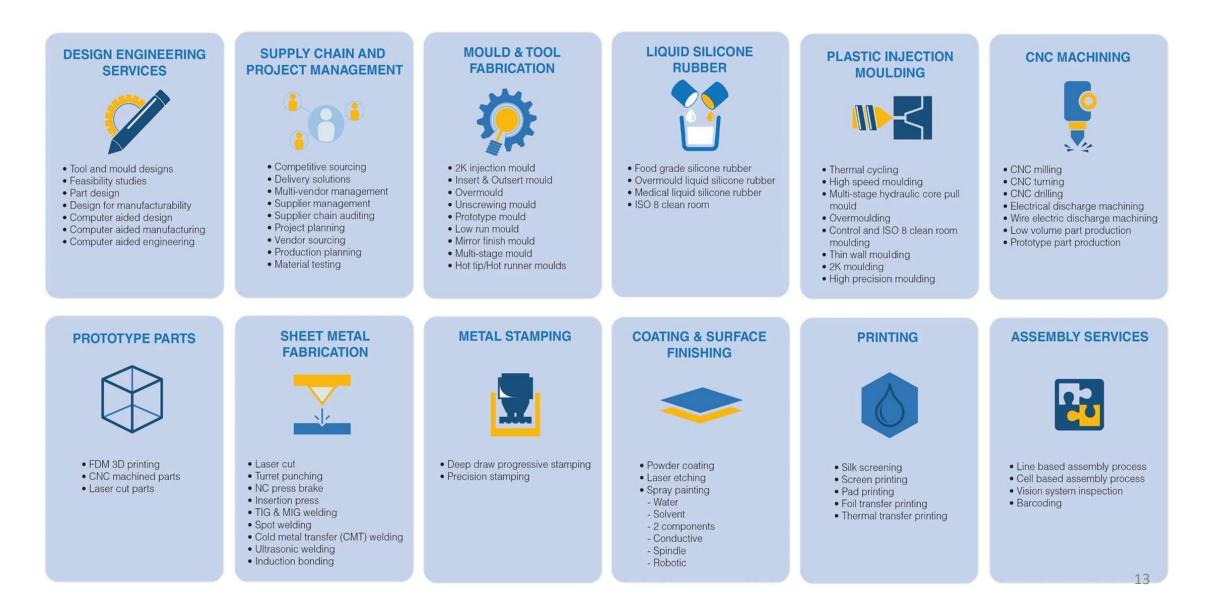


OUR INDUSTRY COVERAGE

Products and components manufactured include:-



OUR CAPABILITIES



CERTIFICATION & SUSTAINABILITY

the anization for cranted the anization for cranted the anization for cranted the anization for the an	ISO 9001: Quality Management Systems
TISO TA TANK	ISO 14001: Environmental Management Systems
OHSAS 18001:2007	OHSAS 18001: Occupational Health and Safety Management Certification
T S16949	ISO/TS 16949: Automotive Products QMS
ISO 13485	ISO 13485: Medical Devices QMS
U	UL 746D: Polymeric Materials: Fabricated Parts
REGISTERED FACILITY	FDA Registered Facility



Underwriters Laboratories



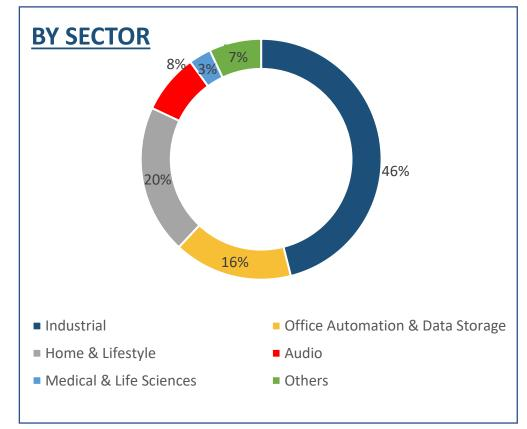


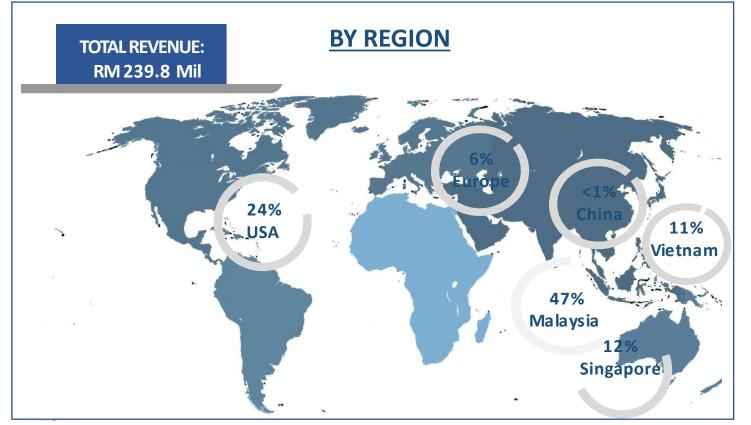
Ge-Shen adopts a United Nations (UN) Sustainable Development framework that includes 17 Sustainable Development Goals (SDGs) and complies with many of the industry's sustainability guidelines.



GROUP REVENUE 2021

Revenue is based on shipment destination. All our sites are "Licensed Manufacturing Warehouse" (LMW) in Malaysia & "Export Processing Enterprise" (EPE) in Vietnam - hence we are not required to charge sales tax.

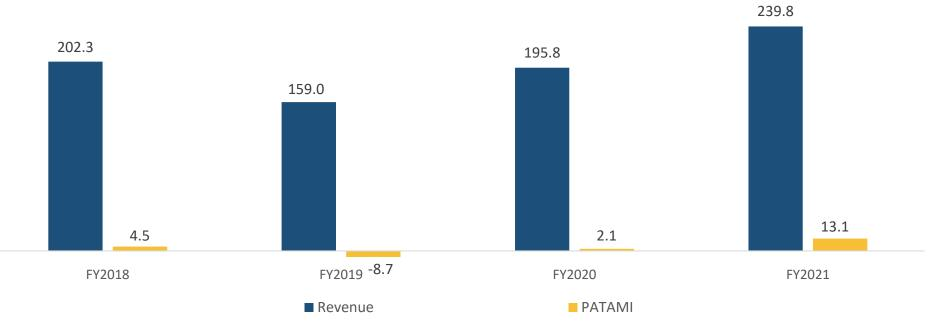






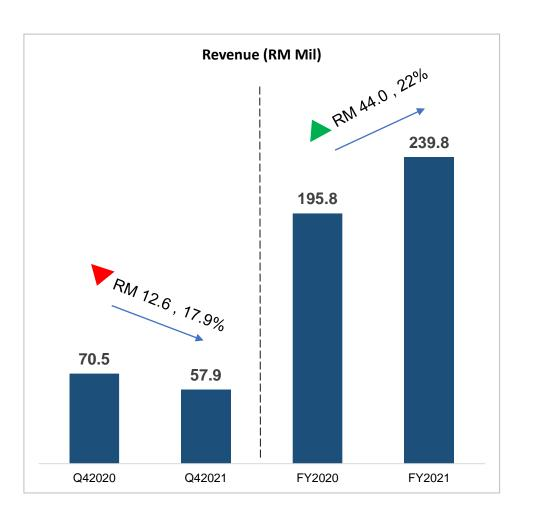
Annual Performance FY2018-2021

RM (Mil)



- Ge-Shen Corporation recorded RM239.8 million in revenue in FYE2021, representing an increase of 22.5% from RM195.8 million in the preceding financial year.
- The increase in revenue was due to higher sales contributed from an increase in customers order as well as the increased fulfilment of orders by factories.

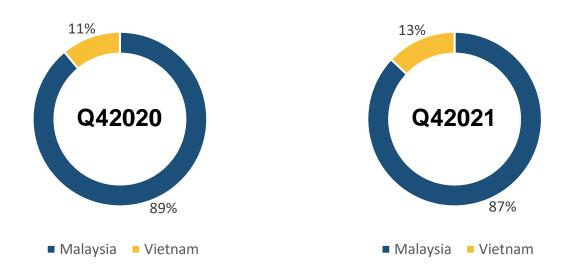
Q4FY2021 Revenue and Geographical Segmental Breakdown



Revenue dip in Q4FYE 2021 primarily attributed to:

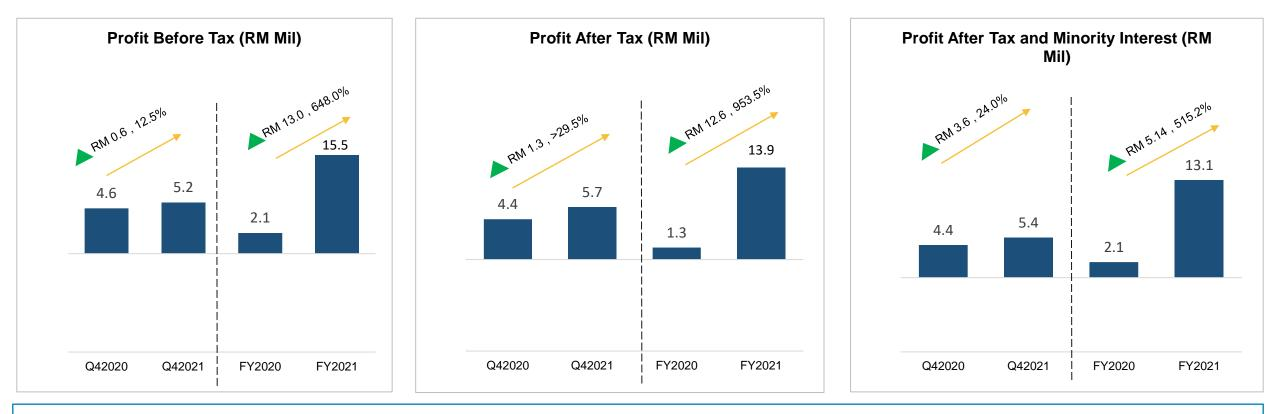
- i. supply chain disruptions e.g semiconductors, special grade of plastic resins and steel; and
- ii. labour shortage depletion of foreign worker from Malaysia.

On a full financial y-o-y basis, revenue growth is attributed to improvement in our manufacturing process and new customer orders.



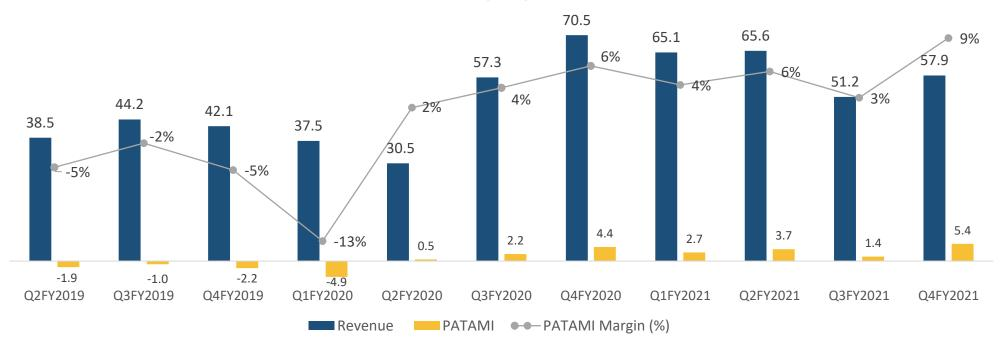
Revenue Breakdown by Geographical Segment

FINANCIAL OVERVIEW Q4FY2021 PBT, PAT and PATAMI



- A slow yet positive growth for PBT, PAT and PATAMI despite being impacted by the onset of Covid-19 disruption.
- Q42021 vs Q42020: PBT, PAT and PATAMI grew steadily due to better customer orders and run rate.
- FY2021 vs FY2020: The overall growth for the period under review was mainly attributable to the contribution by a few new customers towards sales revenue, the JB plastic plant which also seen significant rise in revenue and new models ramp up of existing customers.

Quarterly Performance FY2019-FY2021 RM (Mil)

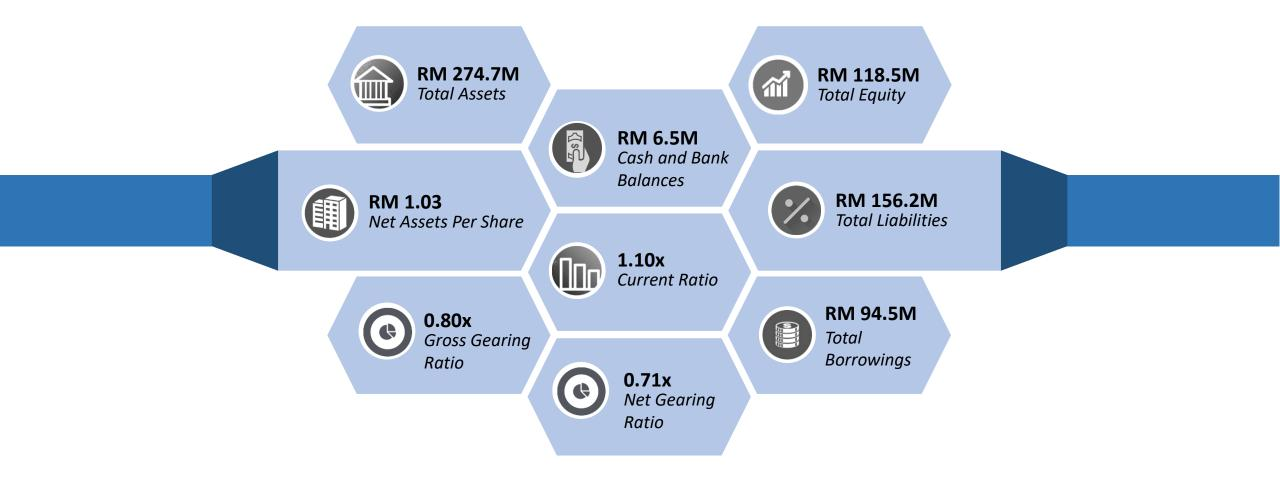


- The Group built on the momentum from Q3FY2021 and managed to increase revenue for Q4FY2021.
- PATAMI margin increased to 9% largely on the back of the increase in customers orders.
- The Group has experienced a turnaround having achieved 7 consecutive quarters of PATAMI (Q2FY2020 Q4FY2021) compared to its previous 5 consecutive quarterly LATAMI (Q2FY2019 Q2FY2020).

Annual Financial Position 2019-2021

(RM'000)	2019	2020	2021
Assets			
Total Tangible Assets	204,174	221,500	211,248
Net Assets	98,873	100,042	118,592
Current Assets	76,357	97,142	114,193
Liabilities and Shareholders' Funds			
Current Liabilities	80,024	100,472	103,988
Paid-up Share Capital	45,643	59,381	61,855
Shareholders' Funds	93,367	95,346	112,992
Financial Ratios			
Return on Total Tangible Assets (%)	-4.0%	1.0%	1.0%
Return on Shareholders Funds (%)	-9.3%	2.2%	0.9%
Current Ratio (times)	0.95	0.97	1.10
Debt-to-Equity Ratio	0.86	0.82	1.38

As at 31 December 2021



KEY INVESTMENT HIGHLIGHTS





KEY INVESTMENT HIGHLIGHTS

01	 Diversified product offering with strong order demand Provider of wide range of products from metal fabrication to injection moulding and surface finishing. Strong order demand with constant engagement in the manufacturing process to cater to customers' unique requirements. Diversified customer base in different sectors: Consumer Electronics, Industrial Electronics, Medical and Life Sciences.
02	 Continuous commitment to Capex investment Invested into additional certified 100K Clean Room and Control Rooms at Johor and Penang manufacturing facility. Purpose is to cater to growing client base, particularly in the medical industry, both locally and globally in Europe and the USA. Installation of rooftop solar panels at all Malaysian facilities in line with commitment to sustainability.
03	 Growth opportunities with further expansion plans in pipeline Increased global demand for medical injection, moulding and facilities capable of handling food related products. In 2021, the Group has increased capacity by almost 20% in its Johor manufacturing facility and 10% in Penang.
04	 Emphasis on business development with an adaptive organisational nature Roll-out of new projects with the re-opening of Western economies. Aims to secure new projects while looking to expand customer base locally and globally to sustain growth in 2022.
05	 Highly qualified and experienced management team Turnaround in earnings and sustained profits in last 5 quarters due to strong execution capabilities, strategic thinking and firm leadership.

MOVING FORWARD



MOVING FORWARD

Future Prospects

- The successful rollout of the vaccination programme has brought about slow movement towards pre-pandemic normality. However, Ge-Shen is cautious on the persistent issue affecting manufacturers which include labour shortages and supply chain shortages for components and raw materials.
- Nevertheless, the Group has secured new projects and customers and has seen an increase in demand for our products at its manufacturing facilities.
- Increase in customer engagement at the JB sheet metal facility and Vietnam will hopefully result in a more robust revenue and profits growth.

M&A Opportunities

- Ge-Shen is on the look-out to continue expanding overseas and increasing its growth trajectory.
- Open to exploring M&A opportunities and strategic partnerships have received interest and leads from several parties to work together.

STOCK INFORMATION



STOCK INFORMATION



	Stock Quote	GSCB:MK
D TO WATCHLIST	Stock Number	7197
MARKET CLOSED S OF 02/25/2022 EDT	Market Cap (RM Million)	130.92
	Shares Outstanding (Million)	110.02
^{א[⊭] MINIMIZE CHART}	52-Week Range (High)	2.38
	52-Week Range (Low)	1.02
1.19	30-Day Average Volume	63,797

Substantial Shareholders	Interest %
CIMSEC Nominees (Tempatan) Sdn Bhd CIMB for Pelita Niagamas Sdn Bhd (PB)	36.53
Cartaban Nominees (Tempatan) Sdn Bhd Exempt An for Standard Chartered Bank Singapore Branch	18.25
AllianceGroup Nominees (Tempatan) Sdn Bhd Pledged Securities Account for Pelita Niagamas Sdn Bhd	8.76

Source: Annual Report 2020

Source: Bloomberg on 25 February 2022



13-05 Menara MBMR, No. 1 Jalan Syed Putra, 58000 Kuala Lumpur, Malaysia